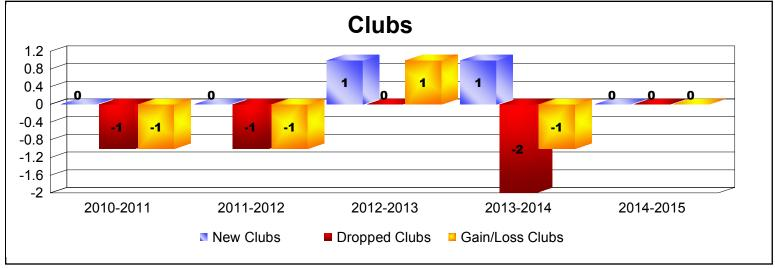
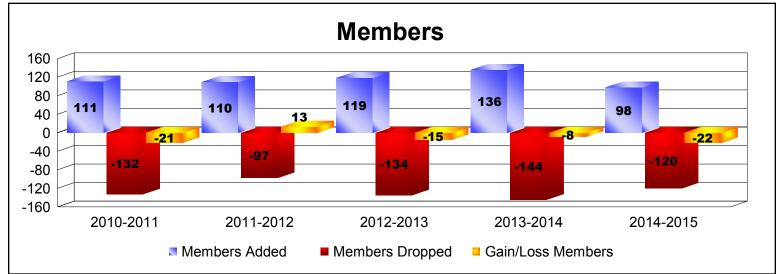
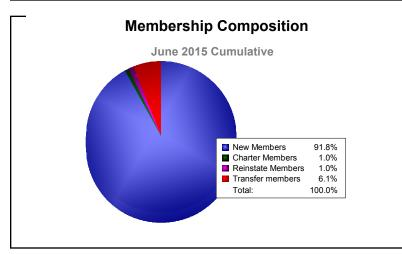
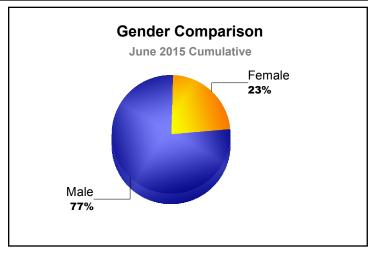
District 105 M As of June 2015 Cumulative

Year	New Clubs	Dropped Clubs	Gain/ Loss Clubs	New Members	Charter Members	Reinstate Members	Transfer Members	Total Member Added	Total Members Dropped	Gain/ Loss Members
2010-2011	0	-1	-1	93	0	3	15	111	-132	-21
2011-2012	0	-1	-1	101	0	6	3	110	-97	13
2012-2013	1	0	1	91	20	3	5	119	-134	-15
2013-2014	1	-2	-1	104	20	4	8	136	-144	-8
2014-2015	0	0	0	90	1	1	6	98	-120	-22
Average	0	-1	0	96	8	3	7	115	-125	-11









MBR0065 Page 1 of 1 7/23/2015 9:12:53AM